



FACTORY AUTOMATION

MITSUBISHI ELECTRIC COLLABORATIVE ROBOT MELFA ASSISTA





MELFA

as**\i**sta

GLOBAL IMPACT OF MITSUBISHI ELECTRIC







Through Mitsubishi Electric's vision, "Changes for the Better" are possible for a brighter future.

Changes for the Better

We bring together the best minds to create the best technologies. At Mitsubishi Electric, we understand that technology is the driving force of change in our lives. By bringing greater comfort to daily life, maximizing the efficiency of businesses and keeping things running across society, we integrate technology and innovation to bring changes for the better.

Mitsubishi Electric is involved in many areas including the following:

Energy and Electric Systems

A wide range of power and electrical products from generators to large-scale displays.

Electronic Devices

A wide portfolio of cutting-edge semiconductor devices for systems and products.

Home Appliance

Dependable consumer products like air conditioners and home entertainment systems.

Information and Communication Systems

Commercial and consumer-centric equipment, products and systems.

Industrial Automation Systems

Maximizing productivity and efficiency with cutting-edge automation technology.

ź

The new future of automation made possible by next-generation intelligent robots and e-F@ctory

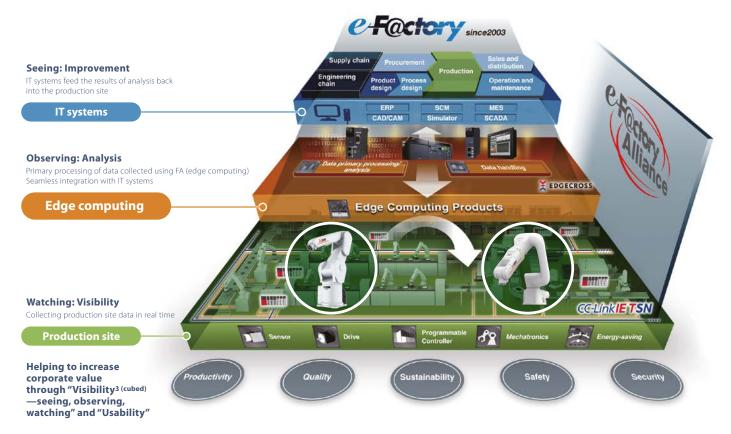


Providing improvements in productivity, quality, environmental protection, safety and security to help reduce companies' TCO* and boost their corporate value

We offer solutions that use FA technology and IT to reduce total costs in everything from development through to production and maintenance, supporting customers to continuously improve their business operations and achieve truly cutting-edge manufacturing.

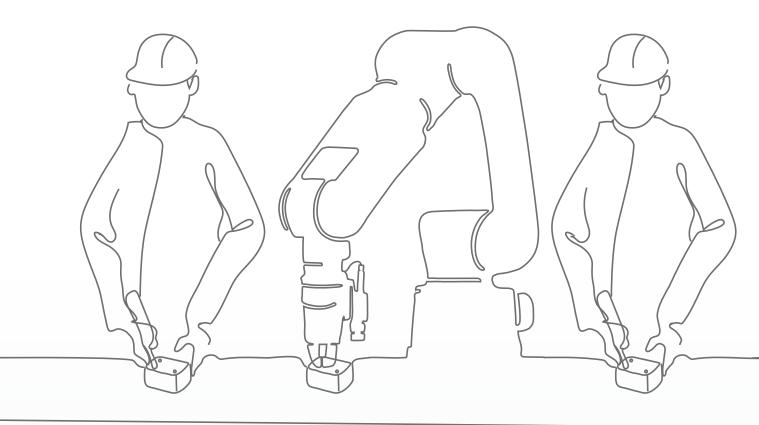
*TCO: Total Cost of Ownership

e-F@ctory is Mitsubishi Electric's trademark and registrated trademarl



3

Integrate.

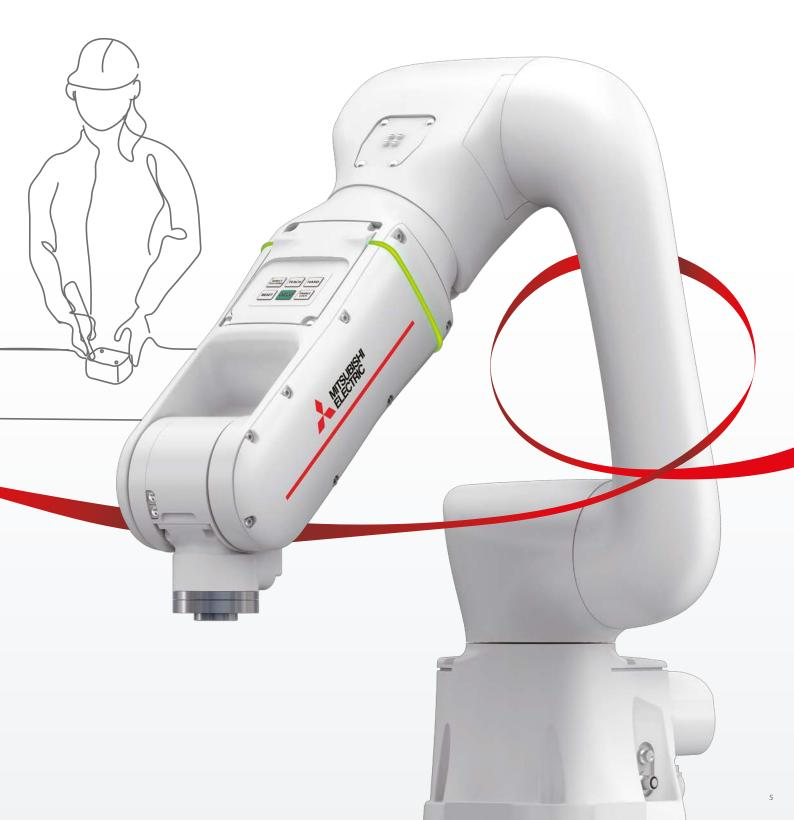


Mitsubishi Electric Collaborative Robot - ASSISTA

MELFA

as**\i**sta

Collaborate.



Simpler and Easier



No robot programming expertise required.

Easy Programming



7

Easy Control

Move Easily with the Operating Buttons





Easy

Programming

No Expertise for Robot Required.

You can create programs visually using intuitive operations with RT VisualBox. "Visual Programming"

- This software allows operators to simply program this robot with a "train by demonstration" programming interface. This allows them to move the robot arm position and set way-points easily.





Easy

Connecting



ASSISTA offers a wide variety of components—Grippers, Fingers,

Vision and other peripherals—developed by a group of organizations known as MELFA Robot Partners.

These tools can easily be setup and configured for your application.

ASSISTA can also be configured to move freely as as part of an AGV/AMR or as a mobile robot.

AGV: Automated Guided Vehicle AMR: Autonomous Mobile Robot





Simply Connect Grippers to Robot Arm The ASSISTA Set-up wizard provides operators with an easier more intuitive methodology for gripper configurations.







RT VisualBox (Engineering Software) lets operators set up grippers intuitively and easily.



Co-act EGP-C40 -N-N-ASSISTA(SCHUNK)

Electric-powered Gripper

Weight: 885g (incl. attachments, fingers) Grip Force: 35N (min)/140N (max) (4 levels)

Stroke: 6×2mm



HRC-03-099455 (Zimmer/Nabeya Bi-Tech Kaisha)

Electric-powered Gripper

Weight: 916g (incl. attachments, fingers)

Grip Force: 50N (min)/190N (max) (4 levels, adjustable to 140N)

Stroke: $10 \times 2 mm$



ROB-SET ECBPM ASSISTA(SCHMALZ)

Electric-powered Adsorption Gripper

Weiaht: 631g (incl. attachments, adhesive pads) Vacuum Pressure: -60kPa, Flow rate: 1.6L/min



KIT-ASSISTA-G (GIMATIC)

Electric-powered Gripper (Gripper parts be prepared separately.)

Weight: 922g (incl. attachments)

Grip Force: 98N Stroke: 17.5×2mm

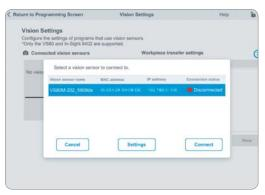


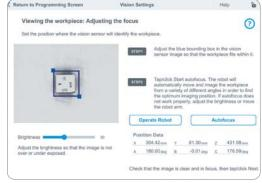
ASSISTA and the camera capture the target using the "RT VisualBox" auto-focus function.



"RT VisualBox" proprietary engineering tool

The vision camera focus adjustment and work registration can be configured simply by touching the screen. This means that you can use it even without special robot knowledge.







Vision Sensor

The high-performance camera identifies the target and fixes position at high speed. Its compact size makes it ideal for attaching to the ASSISTA robot hand. This wire-saving type is equipped with PoE.

Model Name	Manufacturer	Inquiries, (as of April 2020)	Comments
In-Sight 8402M-363-50	COGNEX	COGNEX	_
In-Sight 8402M-373-50	COGNEX	COGNEX	Supports PatMax RedLine® PatMax RedLine® cannot be used in combination with RT VisualBox



You can freely move ASSISTA wherever needed whenever necessary.

An unmanned transport cart secures the safety of various sensors and coexists with the operator. You can find out more from your Mitsubishi sales partner.

List of Collaborative Robot Partners

Gripper



SCHUNK GmbH & Co. KG

Schunk offers the most extensive lineup of compact grippers and all-purpose grippers in the industry, and has full range of accessories for the perfect match between arms and tools, thereby enabling it to support the most diversified of needs.

Inquiry point (Eur<u>ope)</u>

SCHUNK GmbH & Co. KG Bahnhofstraße 106-134, D-74348 Lauffen/Neckar, Germany Tel.: +49-7133-103-0 E-Mail:info@de.schunk.com This two-clawed parallel electric gripper is manufactured exclusively for collaborative robots, and compliant with safety standard ISO/TS 15066. Its LED status display enables simple status monitoring in the field. The durable design includes 4-stage grip force adjustment.



Model Co-act EGP-C40 N-N-Assista

 Weight
 885 g (including attachments and fingers)

 Stroke
 12 mm (Single-claw stroke 6 mm x 2)

 Grip Force
 35N, 70N, 105N, 140N (adjustable within 4 stages)



ZIMMER Group

As an authorized distributor for Zimmer products in Japan, it offers a vast lineup of air grippers/electric grippers with high grip force (maximum 1800N).

Inquiry point (Europe

Zimmer Group

Im Salmenkopf 5, 77866 Rheinau - Germany Tel.: +49 78 44 9139-0

E-Mail:info@zimmer-group.de

This two-clawed parallel electric gripper is exclusively for collaborative robots and compliant with safety standard ISO/TS 15066. Its built-in controller and mechanical cell clock ensure that it will not drop workpieces it is holding, even in the event of a power outage.



Model HRC-03-099455

 Weight
 916 g (including attachments and fingers)

 Stroke
 20 mm (Single-claw stroke 10 mm x 2)

 Grip Force
 50N, 90N, 140N, 190N (adjustable within 4 stages)

Gripper

GIMATIC

Gimatic Srl

As a gripper manufacturer, Gimatic offers a broad lineup of air and electric grippers, and can support the design, manufacture, and assembly of end effectors based on injection molded part extraction.

Inquiry point (Europe)

Gimatic Srl Via Enzo Ferrari 2/4, 25030 Roncadelle (Bs) Italy Tel: +39 030 2584655 E-Mail:info@gimatic.com This parallel open/close plug-and-play gripper has a built-in driver. Maintenance is not required for 10 million cycles. Its original mechanism means that it does not consume power while the jaw is stopped, and it maintains its gripped state even in case of a power outage.



Model KIT-ASSISTA-G

Weight 922 g (including attachments)

Stroke 35 mm (Single-claw stroke 17.5 mm x 2)

Grip Force 98N



Schmalz is a vacuum transport device manufacturer founded in 1910. From highly versatile suction-type robot hands to suction pads, and high-performance vacuum generators, the company provides customers with a wide range of products that meet the needs of each industry, as well as vacuum know-how cultivated on a global scale.

Inquiry point (Europe)

J. Schmalz GmbH Johannes-Schmalz-Str.1, DE-72293 Glatten Tel: +49 7443 2403-0 E-Mail:schmalz@schmalz.de This is the industry's most compact, lightweight electric vacuum pump. It achieves vacuum transport without using air or a hose. Its smart body also makes it perfect for bin picking.



Model ROB-SET ECBPM ASSISTA
Weight 580 g (includes hand bracket)

Flow volume 1.6 L/min

Grip Force -60 kPa (vacuum max. pressure)

Gripper



SMC Corporation

SMC was founded in 1959 as a general manufacturer of pneumatic devices. It currently manufactures and sells automatic control equipment. Support is provided via 54 domestic sales branches and 560 sales branches in 83 countries and regions.

Model JMHZ2-16D-X7400B-ASSISTA

Weight 581 g (includes product attachment bolts and straight pins)
Stroke 10 mm (Single-claw stroke 5 mm x 2)
Grip Force 32.5N (at outer diameter grip/0.5 MPa)
43.5N (at inner diameter grip/0.5 MPa)

Based on the concept of "plug-and-play that can be used right away," it is equipped with an ISO9409-1-compliant robot brush and can be simply attached without requiring the manufacturing of attachments. Electrical cabling is connected simply using one connector and it can operate using just one air pipe.



Inquiry point (Europe)

SMC Deutschland GmbH Boschring 13, 15 63329 Egelsbach Tel.: +49 (0) 61 03 / 402 - 0 E-Mail: info@smc.de



Capable of connecting to various types of robots from each company via a shared mount-type quick changer. Plans are to increase the quantity of products to 40 beginning in 2020.

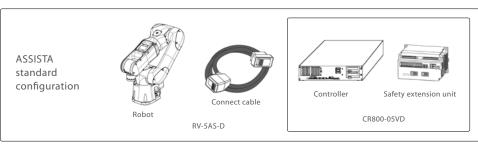
Inquiry point (Europe)

OnRobot A/S

Teglvaerksvej 47H, 5220 Odense SØ Denmark

Tel.: +45 53 53 57 37 E-Mail: sales@onrobot.com

Robot arm



Standard specifications of RV-5AS-D robot

	ltem	Unit	Specifications
Environment			IP54 (Optional food-grade H1 grease in all gears and joints)
Degree of freedom	1		6
nstallation posture	e		Floor mounted / ceiling mounted
Structure			Vertical, multiple-joint type
	Waist (J1)		±240
	Shoulder (J2)		±148
Operating	Elbow (J3)	Doggeo	±150
ange	Wrist twist (J4)	Degree	±200
	Wrist pitch (J5)		±120
	Wrist roll (J6)		±200
	Waist (J1)		124 (59.6)
	Shoulder (J2)		124 (34.0)
speed of	Elbow (J3)	. ,	124 (34.0)
notion Note1)	Wrist twist (J4)	Degree/s	297 (142)
	Wrist pitch (J5)		356 (215)
Wrist roll (J6)			360
Maximum reach ra	dius	mm	910
Maximum High-speed operation mode		1,000	
esultant	Collaborative operation mode (Standard operation)	mm/sec	250
relocity Note2)	Collaborative operation mode (Low-speed operation)		50
	Rating	l	5
.oad	Maximum Note3)	kg	5.5
ose repeatability		mm	±0.03
Ambient temperat	ure Note4)	°C	0 to 40
Лass		kg	32
Hand I/O Wiring Force sensor cable/Spare cal	Hand I/O	-	Mechanical interface: 2 inputs/4 outputs Forearm: 6 inputs/0 outputs Base: 0 inputs/4 outputs
	Force sensor cable/Spare cable	-	5-conductor (24 V/0.7 A) One of the conductors should be used for the frame ground (FG).
LAN cable		-	Cat-5e supported
	Primary hoses	-	Φ6×2
Plumbing	Secondary hoses	-	Φ 4 × 4 From the base of the robot to the elbow.
Supply pressure		MPa	0.54

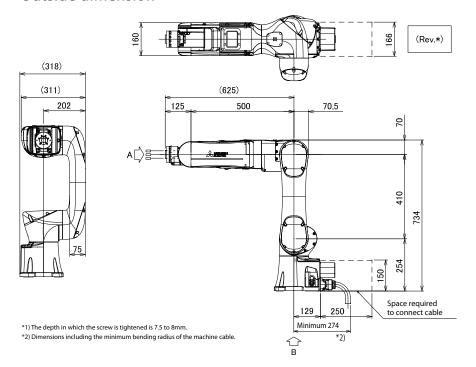
Note1) Values in parentheses indicate the maximum speed when the input voltage is single-phase 100 to 120 VAC.

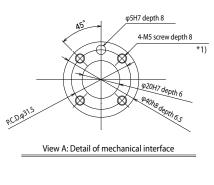
Note2) These values represent the maximum overall speed of all axes combined. The safety functions limit the robot to the speeds shown in the table. For accurate collision force data when the robot is in Collaborative operation mode, measure collision forces under actual operating conditions.

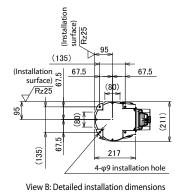
Note3) Allowable load when the mechanical interface faces downward at an inclination within ±10° to the vertical direction.

Note4) Sets the robot's operating environmental temperature as parameter OLTMX. The initial value is 30 (°C). Corresponding to the environment, the continuous control action performance and the overload-protection function are optimized.

Outside dimension

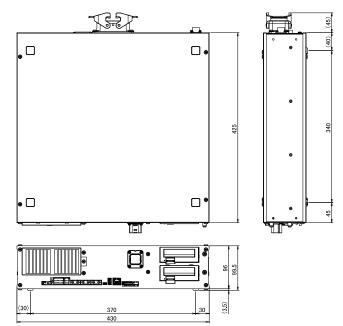






CR800-05VD controller specifications of controller

	ltem	Unit	Specification	Remarks	
Number of control axis			Simultaneously 6	-	
Number o			Silituitarieousiy o	Number of program blocks	
	Programmed positions	point	39,000	when using RT VisualBox: 2000 (vision sensor not	
Memory capacity	No. of steps	step	78,000	used), 1800 (vision sensor used) Number of programs: 505 (vision sensor not	
	Number of program	-	512	used), less than 500 (vision sensor used) Note1)	
Robot lang	guage	-	MELFA-BASIC VI	-	
Teaching r	method	-	Pose teaching method, MDI method	-	
	Input/output	point	0/0	Max. 64/64 by option	
	Dedicated input/output	-	Assigned with general-purpose input/output	The signal number of "STOP" input signals is fixing.	
Fortunal.	Emergency stop input Note2)	point	1 (duplicated)		
External input and	Emergency stop output	point	1 (duplicated)		
output	Mode selector switch input Note3)	point	1 (duplicated)		
	Mode output	point	1 (duplicated)		
	Robot error output	point	1 (duplicated)		
	Door switch input	point	1 (duplicated)		
	Encoder input	Channel	2	_	
Safety I/O		point	8 (duplicated) / 4 (duplicated)	Safety extension unit	
Force sensor interface		Channel	1	-	
	Remote input/output	Channel	1	For connection to the Safety extension unit.	
	USB	port	1	Ver. 2.0 HighSpeed device functions only. USB mini-B	
Interface	Ethernet	port	1	For customer: 1000BASE-T/ 100BASE-TX/10BASE-T	
	Ethemet	port	1	Dedicated T/B port: 100BASE-TX/10BASE-T	
	Option slot	slot	2	For option interface	
	SD memory card slot	slot	1	For extended memory	
	RS-422	port	1	Dedicated T/B port	
Power	Input voltage rang	٧	Single phase AC 100 to 120 Single phase AC 200 to 230	The rate of power-supply voltage fluctuation is within 10%.	
source	Power capacity	kVA	1.0	Does not include rush current. Note4)	
	Power supply frequency	Hz	50/60	-	
Outline di		mm	430(W) x 425(D) x 99.5(H)	Excluding protrusions	
Mass		kg	Approx.12.5	-	
IP Rate		_	IP20		
Ambient t	emperature	°C	0 to 40	Without freeze	
	Ambient humidity		45 to 85	Without dew drops	
Grounding		%RH Ω	100 or less Class D Groundin		
_,0aam	9		100011033		



 $Note 1) The \ maximum \ number \ of \ usable \ programs \ differs \ depending \ on \ the \ number \ of \ types \ of$

workpieces that are registered.

Note2) Only the STO function can meet the requirements of Category 4, Performance Level e. At factory settings, the STO function meets the requirements of Category 3, Performance Level d. To make the STO function meet the requirements of Category 4, Performance

Level e, change the parameter setting.

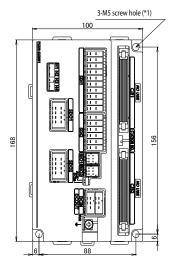
Note3) Provide a mode selector switch to change the mode (MANUAL/AUTOMATIC) of the controller.

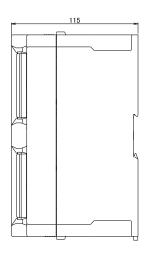
Note4) The power capacity is the recommended value. The power capacity does not include the rush current when the power is turned ON. The power capacity is a guideline and the actual operation is affected by the input power voltage.

Note5) The robot must be grounded by the customer.

Safety extension unit

Safety ex	Ktensioi	ı unit				
	ltem		Description	Remarks		
	STO function		The function electrically shuts off the driving energy to the motor of the robot arm.	IEC 60204-1 Corresponds to stop category 0		
	SS1 function		The function to control and decelerate the motor speeds of the robot. After stopping, the robot transitions to the STO state.	IEC 60204-1 Corresponds to stop category 1		
	SS2 function		The function to control and decelerate the motor speeds of the robot. After stopping, the robot transitions to the SOS state.	IEC 60204-1 Corresponds to stop category 2		
Safety function	SOS funct	ion	Without shutting off the driving energy to the motors, this function monitors the robot so that it stays at rest.			
	SLS funct	ion	This is a function to monitor each part of the robot arm so that their speeds do not exceed monitoring speeds.	When SOS, SLS, SLP, and STR detect error,		
	SLP funct	ion	The function monitors specified monitoring positions so that they do not go across position monitoring planes.	activate SS1. EN 61800-5-2 compliant		
	STR funct	ion	This function ensures that the torque limits of each motor in the robot are not exceeded.			
Safety	Standard		EN ISO 10218-1: 2011 ISO/TS 15066: 2016 EN ISO 13849-1: 2015 IEC 61800-5-1: 2007 EN 61800-5-2: 2017 EN 61000-6-7: 2015 EN 61326-3-1: 2017 IEC 61508-1: 2010 IEC 61508-3: 2010 EN 62061: 2005/AMD1: 2012/AMD2: 2015	-		
performance	Performance	STO	SIL2, PLd/Category 3 (at factory settings) SIL3, PLe/Category 4 (with changes to parameters)	-		
		SS1,SOS,SS2, SLS,SLP, STR	SIL 2, PLd/Category 3	-		
		STO	PFH = 1.40×10 ⁻⁸ [1/h]	-		
	Dangerous	SS1,SS2,SOS	PFH = 3.42×10 ⁻⁷ [1/h]	-		
	failure rate	SLS	PFH = 3.42×10 ⁻⁷ [1/h]	-		
		SLP	PFH = 3.42×10 ⁻⁷ [1/h]	-		
		STR	PFH = 3.62×10 ⁻⁷ [1/h]	-		
	Power supply	Voltage Maximum	24 V DC±5% Ripple 0.2 V (P-P)	Supplied by customer		
	specifications	Maximum consumption current	300 mA	-		
	IP Rate		IP20	-		
Safety	Weight		0.8kg	-		
extension unit	Environment	Operating temperature range	0 to 40°C	It must be kept away from heat appliances and other heat sources.		
		Relative humidity	45 to 75%	Without drew drop		
	Input sigr	nal	8 routes (duplicated signal)			
	Output si	gnal	4 routes (duplicated signal)			





The list of robot option equipment

ltem	Туре	Description		
Machine cable (replacement)	1F-□□UCBL-41	" □□ " in type shows the length of the cables as follows. 02=2 m, 10=10 m (Changed from the original length of 5 m)		
Solenoid valve set	1F-VD0□-01(Sink)	Sets with one or two valves are available. $\Phi 4$ diameter output hoses The number that replaces		
Soletiola valve set	1F-VD0□E-01(Source)	" \square " indicates the number of valves the solenoid has (1 or 2).		
2-piece force sensor conversion cable set	1F-ASSISTA-ADCBL	2-piece force sensor conversion cable set (hand cable/base cable) required to connect the force sensor to the robot.		
Vision sensor mounting bracket	1F-ASSISTA-2DVSFLG	Bracket required to connect a vision sensor to the hand.		

The list of the controller option equipment and special specification

Item	Туре	Description
Easy-setup kit	4F-ASSISTASETUP-EU	A kit which aids setup that consists of switches, a connector cable, and a 24 V power supply.
RT VisualBox	3G-30C-WINE	Windows 10 Supporting English.
RT ToolBox3	3F-14C-WINE	Windows 7, Windows 8, Windows 8.1, Windows 10 Supporting English. (With the simulation function) Ver.1.70Y or later
Simple teaching pendant	R32TB/R32TB-15	Cable length 7m, Cable length 15m
Highly efficient teaching pendant	R56TB/R56TB-15	Cable length 7m, Cable length 15m
Parallel I/O Interface	2D-TZ368(Sink type)	DO: 32 point
raialiei I/O liitei lace	2D-TZ378(Source type)	DI: 32 point
External I/O cable (For Parallel I/O Interface)	2D-CBL05	CBL05:5m, CBL15:15m Use to connect the external peripheral device to the parallel input/output interface.
CC-Link interface *1	2D-TZ576	Only intelligent device station, Local station.
Network base card *1 (EtherNet/IP interface)	2D-TZ535-EIP-SET	Communication interface EtherNet/IP including Anybus CompactCom module manufactured by HMS
Network base card *1 (PROFINET interface)	2D-TZ535-PN-SET	Communication interface PROFINET including Anybus CompactCom module manufactured by HMS.
Network base card *1 (CC-Link IE Field interface)	2F-DQ535-CCIEF-SET	Communication interface CC-Link IE Field including Anybus CompactCom module manufactured by HMS
Network base card *1 (EtherCAT interface)	2F-DQ535-ECT-SET	Communication interface EtherCAT including Anybus CompactCom module manufactured by HMS.
SD memory card *1	2F-2GBSD	Memory card capacity 2GB.

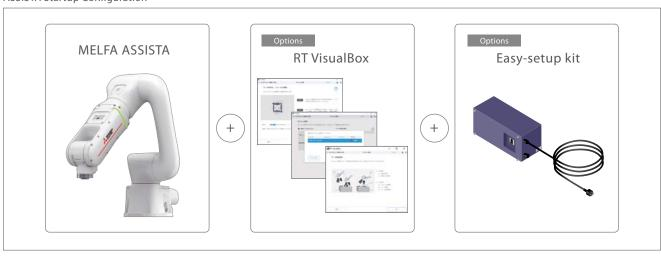
^{*1} Not supported by RT VisualBox.

The list of function extension device

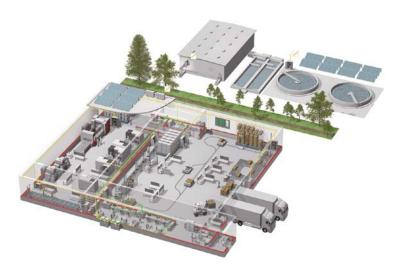
Item Type name		Type name	Specifications		
Force sensor set *1 4F-FS002H-W200		4F-FS002H-W200	A set of devices necessary for force sense control function, such as a force sensor, an interface unit, and support software.		

^{*1} Not supported by RT VisualBox.

ASSISTA Startup Configuration



YOUR SOLUTION PARTNER



Mitsubishi Electric offers a wide range of automation equipment from PLCs and HMIs to CNC and EDM machines.



Low voltage: MCCB, MCB, ACE



Medium voltage: VCB, VCC



Power monitoring, energy management



Compact and Modular Controllers



Inverters, Servos and Motors



Visualisation: HMIs



Numerical Control (NC)



Robots: SCARA, Articulated arm



Processing machines: EDM, Lasers, IDS



Transformers, Air conditioning, Photovoltaic systems

A NAME TO TRUST

Since its beginnings in 1870, some 45 companies use the Mitsubishi name, covering a spectrum of finance, commerce and industry.

The Mitsubishi brand name is recognized around the world as a symbol of premium quality.

Mitsubishi Electric Corporation is active in space development, transportation, semi-conductors, energy systems, communications and information processing, audio visual equipment and home electronics, building and energy management and automation systems, and has 237 factories and laboratories worldwide in over 121 countries.

This is why you can rely on Mitsubishi Electric automation solution - because we know first hand about the need for reliable, efficient, easy-to-use automation and control in our own factories.

As one of the world's leading companies with a global turnover of over 4 trillion Yen (over \$40 billion), employing over 100,000 people, Mitsubishi Electric has the resource and the commitment to deliver the ultimate in service and support as well as the best products.

^{*} Not all products are available in all countries.

Global Partner. Local Friend.

European Offices

Germany	Czech Rep.	France	Ireland	Italy	Netherlands	Poland
Mitsubishi Electric Europe B.V.	Mitsubishi Electric Europe B.V.	Mitsubishi Electric Europe B.V.	Mitsubishi Electric Europe B.V.	Mitsubishi Electric Europe B.V.	Mitsubishi Electric Europe B.V.	Mitsubishi Electric Europe B.V.
Mitsubishi-Electric-Platz. 1	Pekańská 621/7	25, Boulevard des Bouvets	Westgate Business Park, Ballymount	Viale Colleoni 7 Palazzo Sirio	Njiyerheidsweg 23C	ul. Krakowska 48
D-40882 Ratingen	CZ-155 00 Praha 5	F-92741 Nanterre Cedex	IRL-Dublin 24	1-20864 Agrate Brianza (MB)	NL-3641RP Mijdrecht	Pl-32-083 Balice
Phone: +49 (0)2102 / 486-2048	Phone: +420 734 402 587	Phone: +33 (0) 1 / 55 68 56 95	Phone: +353 (0)1 4198800	Phone: +39 039 / 60 53 1	Phone: +31 (0) 297 250 350	Phone: +48 (0) 12 347 65 00
Russia Mitsubishi Electric (Russia) LLC 2 bld. 1, Letnikovskaya st. RU-115114 Moscow Phone: +7 495 / 721 2070	Spain Mitsubishi Electric Europe B.V. Carretera de Rubii 76-80 Apdo. 420 E-08190 Sant Cugat del Vallés (Barcelona) Phone: +34 (0) 93 / 5653131	Sweden Mitsubishi Electric Europe B.V. (Scandinavia) Hedvig Möllers gata 6 SE-223 55 Lund Phone: +46 (0) 8 625 10 00	Turkey Mitsubishi Electric Turkey Elektrik Orinineri A.Ş. Şerifali Mahallesi Kale Sokak No:41 TR:34775 Ümraniye-İSTANBUL Phone: +90 (216) 969 25 00	UK Mitsubishi Electric Europe B.V. Travellers Lane UK-Hatfield, Herts. AL10 8XB Phone: +44 (0)1707 / 28 87 80		

Representatives

Austria	Belarus	Bosnia and Herzegovina	Bulgaria	Croatia	Czech Republic	Denmark
GEVA	OOO TECHNIKON	INEA RBT d.o.o.	AKHNATON	INEA CR	AutoCont C.S. S.R.O.	HANS FØLSGAARD A/S
Wiener Straße 89	Prospect Nezavisimosti 177-9	Stegne 11	4, Andrei Ljapchev Blvd., PO Box 21	Losinjska 4 a	Kafkova 1853/3	Theilgaards Torv 1
A-2500 Baden	BY-220125 Minsk	S1-1000 Ljubljana	BG-1756 Sofia	IR-10000 Zagreb	C2-702 00 OStrawa 2	DX:4600 Køge
Phone: 443 (0)2252 / 85 55 20	Phone: +375 (0)17 / 393 1177	Phone: +386 (0)1/513 8116	Phone: +359 (0)2 / 817 6000	Phone: +385 (0)1 / 36 940 - 01/-02/-03	Phone: +420 595 691 150	Phone: +45 4320 8600
Estonia	Finland	Greece	Hungary	Latvia OAK Integrator Products SIA Ritausmas iela 23 LV-1058 Riga Phone: +371 67842280	Malta	Portugal
Electrobit OÜ	UTU Automation Oy	UTECO A.B.E.E.	AxiCont Automatika Kft.		ALFATRADE Ltd.	Fonseca S.A.
Pämu mnt. 160i	Peltotie 37	5, Mavrogenous Str.	(Robot Center) Rokolya utca 1-13		99, Paola Hill	R. João Francisco do Casal 87/89
EST-11317, Tallinn	FIN-28400 Ulvila	GR-18542 Piraeus	HU-1131 Budapest		Malta-Paola PLA 1702	PT-3801-997 Aveiro, Esqueira
Phone: +372 6518 140	Phone: +358 (0)207 / 463 500	Phone: +30 (0)211 / 1206-900	Phone: +36 (0)1 / 412-0882		Phone: +356 (0)21 / 697 816	Phone: +351 (0)234/303 900
Romania Sirius Trading & Services Aleea Lacul Morii Nr. 3 RO-060841 Bucuresti, Sector 6 Phone: +40 (0)21 / 430 40 06	Serbia INEA SR d.o.o. UI. Karadjordjeva 12/217 SER-11300 Smederevo Phone: +381 69 172 27 25	Slovakia SIMAP SK Dolné Pažite 603/97 Sk-911 06 Trenčín Phone: +421 (0)32 743 04 72	Slovenia INEA RBT d.o.o. Stegne 11 SI-1000 Ljubljana Phone: +386 (0)1 / 513 8116	Ukraine CSC- AUTOMATION Ltd. 4 B, Yevhena Sverstyuka Str. UA-02002 Kiev Phone: +380 (0)44 / 494 33 44		
Egypt EIM Energy 3 Roxy Square ET-11341 Heliopolis, Cairo Phone: +202 24552559	Israel ILAN & GAVISH Ltd. 24 Shenkar St., Kiryat Arie IL-49001 Petah-Tikva Phone: +972 (0)3 / 922 18 24	South Africa ADROIT TECHNOLOGIES 20 Waterford Office Park 189 Witkoppen Road ZA-Fourways Phone: + 27 (0)11 / 658 8100				

Version check



Mitsubishi Electric Europe B.V.
FA - European Business Group
Mitsubishi-Electric-Platz 1
D-40882 Ratingen Germany
Tel.: +49(0)2102-2048 Fax: +49(0)2102-4861120
info@mitsubishi-automation.com https://eu3a.mitsubishielectric.com